### SUBMITTAL/TECHNICAL DATA SHEET



#### SPECIFICATIONS

#### MATERIAL:

• UL-SEE: 16 gauge galvanized steel • UL-SEEA: .090 aluminum

#### FINISH:

• Galvanized Steel: Mill Finish • Aluminum: Mill Finish

COVER: Damage resistance, light admitting, 1/8" polycarbonate outer dome with 1/8" polycarbonate inner dome, surrounded by an extruded aluminum frame.

CURB: 13 1/2" in height with 3 1/2" pre-drilled mounting flanges and counterflashing with 1" thick exterior fiberboard insulation

GASKET: Polyurethane Foam Gasket adhered to the entire perimeter of curb

HINGES: Steel Pintle Hinge

SPRINGS: Torsion Coil Spring operators to open against a 10 psf snow or wind load

DAMPENERS: Hydraulic dampeners to control cover opening speed and prevent over travel

LATCHES: Latch designed to open automatically with parting of single 165 degree fusible link or manually with interior and exterior pull release handles without disturbing the fusible link. Designed to withstand 90 psf wind uplift for class 90 roof decks

HARDWARE: All hardware is zinc plated (stainless steel hardware optional)

**OPERATION:** Covers automatically spring open to approximately 90 degrees in the event of fire, being actuated by the parting of a single UL-listed 165 degree F fusible link, automatically locking in the fully opened position

**CERTIFICATIONS:** • UL 793 Listed • UL 790 Certified

For a complete list of options visit www.AccessDoorsAndPanels.com



To view Pricing and Additional Product Info. FAX:

1-888-626-2907

## SKU: UL SEE **DOME SMOKE VENT**

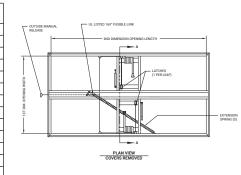


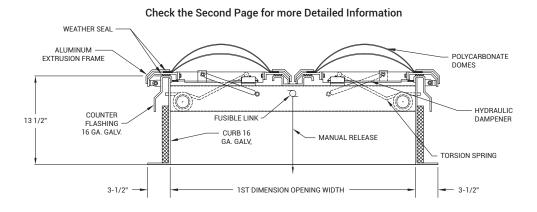
#### DIMENSIONS AND APPEARANCE

#### >> CLICK TO VIEW ADDITIONAL DETAILS AND PRICING <<

#### STANDARD SIZES AND PRODUCT NUMBER:

MODEL	SIZES WXH	LBS.	MODEL	SIZES WXH	LBS.
UL-SEE-4848	4'0" X 4'0"	248	UL-SEE-6084	5'0" X 7'0"	484
UL-SEE-4860	4'0" X 5'0"	297	UL-SEE-6096	5'0" X 8'0"	556
UL-SEE-4872	4'0" X 6'0"	347	UL-SEE-6648	5'6" X 4'0"	352
UL-SEE-4884	4'0" X 7'0"	391	UL-SEE-6660	5'6" X 5'0"	413
UL-SEE-4896	4'0" X 8'0"	446	UL-SEE-6672	5'6" X 6'0"	468
UL-SEE-5448	4'6" X 4'0"	275	UL-SEE-6684	5'6" X 7'0"	534
UL-SEE-5460	4'6" X 5'0"	336	UL-SEE-6696	5'6" X 8'0"	605
UL-SEE-5472	4'6" X 6'0"	374	UL-SEE-7248	6'0" X 4'0"	391
UL-SEE-5484	4'6" X 7'0"	457	UL-SEE-7260	6'0" X 5'0"	451
UL-SEE-5496	4'6" X 8'0"	512	UL-SEE-7272	6'0" X 6'0"	506
UL-SEE-6048	5'0" X 4'0"	314	UL-SEE-7284	6'0" X 7'0"	583
UL-SEE-6060	5'0" X 5'0"	374	UL-SEE-7296	6'0" X 8'0"	677
UL-SEE-6072	5'0" X 6'0"	424			





SECTION VIEW A-A

#### **PROJECT DATA Custom Sizes Available - Fast!** PROJECT NAME QTY w н OPTIONS ARCHITECT : DEALER CONTRACTOR LOCATION SPECIAL INSTRUCTIONS DATE · SUBMITTAL APPROVAL TAGGING INSTRUCTIONS : (signature or stamp) **TELEPHONE:** WEBSITE: PO BOX 66738 #76520, 1-888-457-1275 SAINT LOUIS, MO

63166-6738

USA

#### www.AccessDoorsAndPanels.com

E-MAIL: info@accessdoorsandpanels.com

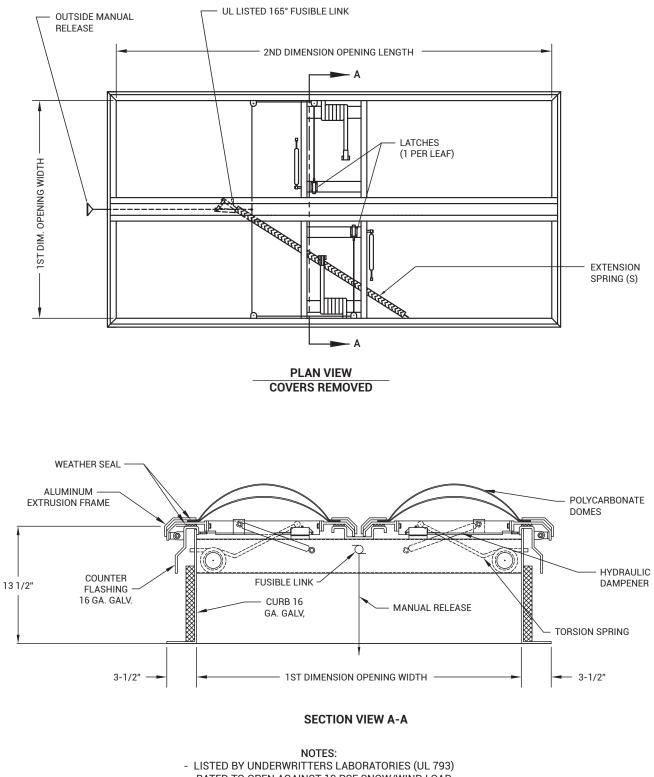
## MILCOR SUBMITTAL

TELEPHONE: 1-888-457-1275 FAX: <u>1-</u>888-626-2907

PO BOX 66738 #76520, SAINT LOUIS, MO 63166-6738 USA WEBSITE: www.AccessDoorsAndPanels.com E-MAIL: info@accessdoorsandpanels.com

# **UL SEE**

## DOOMED SKYLIGHT Smoke vent



RATED TO OPEN AGAINST 10 PSF SNOW/WIND LOAD
RATED TO REMAIN CLOSED AGAINST 30 PSF UPLIFT LOAD
25 FT OF CABLING PROVIDED FOR INTERIOR RELEASE