# WB FR DW 820 Series Standard for Drywall Fire-Rated Access Door

# **DETAIL & SUBMITTAL SHEET**





FRONT

ELEVATION

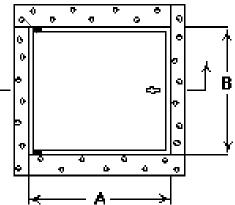
The WB-FR Standard

trimless appearance.

Access Door with a tape in flange allows for a

Anchor straps standard on all fire-rated doors

GALVANIZED METAL CASING BEAD



## SECTION DETAIL

(Uլ

Fire-rated access door for ceiling and wall installalation

UL, Northbrook, IL -

1-1/2 hour "B" label 450

degrees F (250 degrees C)

maximum temperature rise

in 30 minutes for vertical wall installations only.

Test file number R-10364.

This door may be used in a two

hour fire rated wall assembly

Warnock Hersey International;

1 hour fire rated combustible floor

and ceiling assembly - Report #

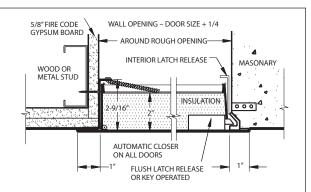
Warnock Hersey International;

3 hour fire rated non-combustible

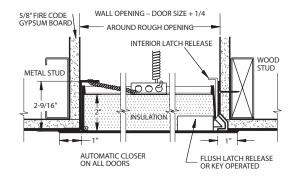
floor and ceiling assembly - Report

WHI-495-PSH-0191

# WHI-495-PSH-0192



**NOTE:** For fire-rated ceiling access doors, on size  $16" \times 16"$  and larger, extra spring supplied with door must be attached from back of door pan to framing or floor above. In horizontal (ceiling) applications door has self-assisted closing.



\*\* Hot Smoke Seal<sup>™</sup> fire tested: Listed to meet the requirements of standards UL10B, UL10C, UBC 7-2, Part 1 and BS476: 1987 for application to fire rated door assemblies.



**THERMAFIBER®** Industrial Felt insulation for optimal **fire protection** (rated noncombustible by NFPA Standard 220 when tested in accordance with ASTM E136 and withstands ASTEM E119) and **superior sound control** USG tested per ASTM C165: 8 pcf STC 15-2" thickness

Project:		Date:
Contractor:	Architect:	
Sizes:	Quantity:	Approval Initials:



Corporate Office:1330 Progress Drive • Front Royal, VA 22630 Phone: 1-800-255-5515 • Fax: 1-800-822-5001 WWW.Wbdoors.com

# SPECIFICATIONS:

## Door: 18 ga. steel

**Frame:** 16 ga. steel, 1" wide perforated flange of 24 ga. galvanized material for mounting purposes, 2 1/2" deep **Insulation:** 2" thick mineral wool (THERMAFIBER®), in between

two pieces of 22 ga. steel **Hinge:** Fully concealed, pivot rod type hinge. Allows

opening to 140°

 $\ensuremath{\mathsf{Latches:}}$  Self-latching direct action latch, accepts both key and knurled knob

Automatic Panel Closer: Furnished on all doors. Vertical position only. Ceiling position requires self-assisted closing

Inside Panel Release: Furnished on all doors Finish: Grey baked enamel coat

**Ceiling Installation**: To comply with current fire regulations, largest size acceptable is 24" x 36"

#### **OPTIONS** (at additional cost)

### Finishes:

Stainless Steel Type 304 No. 4 Satin Finish Brushed

Stainless Steel Type 316 No. 4 Satin Finish Brushed

### Options: (additional cost)

- Mortise Best Lock and locks by others
- 🔲 Ultra lock

- Hot Smoke Seal gasketing all 4 sides\*\*
- Special sizes available

~	ltem No.	Door Size W x H	Wall Opening	Slam Catch	Ship Wt. Lbs.
	FR DW 820	12 x 12	12 1/4 x 12 1/4	1	12
	FR DW 820	14 x 14	14 1/4 x 14 1/4	1	14
	FR DW 820	16 x 16	16 1/4 x 16 1/4	1	17
	FR DW 820	18 x 18	18 1/4 x 18 1/4	1	19
	FR DW 820	24 x 24	24 1/4 x 24 1/4	1	30

Available with Ultra Lock - FRU DW 830 Series. Call for quote.

> Option: Ultra Lock w/2 151 keys